# **CRYOGEN SAFETY**

2		
3		NIST S 7101.52
4		Document Approval Date: 06/22/2023
5		Effective Date <sup>1</sup> : 06/30/2023
6		
7		
8	1.	PURPOSE
9		The purpose of this suborder is to establish requirements, associated roles and
10		responsibilities, and guidance to enable employees to work safely with or around cryogens.
11		
12		
13	2.	BACKGROUND
14		None.
15		
16	•	
17		APPLICABILITY
18	a.	This suborder is limited to the use of liquid helium, liquid nitrogen, liquid neon, and liquid
19		argon and the liquid-to-vapor transition. Since oxygen has the potential to condense,
20		accumulate, and drip from transfer lines when liquid cryogens with normal boiling points
21		lower than that of oxygen are being transferred, and thereby pose a risk of explosion or fire,
22		its properties are included in this document for reference. Other cryogens such as liquid
23 24		hydrogen, liquid ammonia, and numerous other refrigerants may pose hazards that require significantly different controls from those described in this Cryogen Safety suborder. The use
24 25		of cryogens other than helium, nitrogen, neon and argon should be brought to the attention of
25		line management for additional review.
20		The management for additional review.
28	b.	The requirements related to bulk cryogen storage tanks (BCST) apply to NIST sites for
29	0.	which NIST has jurisdiction, custody, and control. If NIST work at sites for which NIST
30		does not have jurisdiction, custody, and control requires the installation of a BCST, the OU
31		responsible shall work with the authorities at that site to ensure the appropriate safety
32		requirements indicated in Section 6.c(7) are met or equivalent protection is provided.
33		
34		

1

<sup>&</sup>lt;sup>1 1</sup> For revision history, see Appendix A.

35	4.	REFERENCES
36	a.	ASME Boiler and Pressure Vessel Code Section VIII, Division 1.
37		
38	b.	ANSI/ASME B31.1, Power Piping.
39		
40	c.	ANSI/ASME B31.3, Process Piping.
41		
42	d.	CGA P-12, Safe Handling of Cryogenic Liquids.
43		
44	e.	NFPA 45, Fire Protection for Laboratories Using Chemicals.
45		
46	f.	NFPA 55, Standard for the Storage, Use, and Handling of Compressed Gases and Cryogenic
47		Fluids in Portable and Stationary Containers, Cylinders, and Tanks.
48		
49		
50	5.	APPLICABLE NIST DIRECTIVES
51	a.	NIST S 7101.20: Work and Worker Authorization Based on Hazard Reviews;
52		
53	b.	NIST S 7101.21: <u>Personal Protective Equipment (PPE)</u> ;
54		
55	c.	NIST S 7101.22: Hazard Signage;
56		
57	d.	NIST S 7101.23: <u>Safety Education and Training</u> ;
58		
59	e.	NIST S 7101.59: <u>Chemical Hazard Communication</u> ;
60		
61	f.	NIST S 7101.60: <u>Chemical Management</u> ; and
62		
63	g.	NIST S 7101.61: <u>Compressed Gas Safety</u> .
64		
65		
66		REQUIREMENTS
67	a.	General
68		
69		(1) The OUs shall manage cryogenic hazards in accordance with NIST S 7101.20: <i>Work and</i>
70		Worker Authorization Based on Hazard Reviews, their OU implementations thereof, and
71		the requirements of this suborder.
72		

73 74	b.	Hazard Analysis
74 75		(1) The hazard analysis process shall encompass cryogenic hazards in all areas where
76		cryogens are used and stored.
70		eryogens are used and stored.
78		(2) Oxygen-deficiency/oxygen-enrichment hazard assessments must be done as part of the
79		hazard review before beginning any cryogenic experiments.
80		
81		(a) The OU shall ensure calculations to determine the need for an oxygen monitor are
82		performed. <sup>2</sup>
83		
84		i. The OU may perform the calculations themselves or they may request the
85		assistance of another person with the appropriate knowledge to do so (e.g.,
86		another cryogen user or the Cryogen Safety Program Manager).
87		
88		ii. The OU shall ensure the calculations are verified by a second person with the
89		appropriate knowledge to do so, unless the Cryogen Safety Program Manager
90		performs the first set of calculations for them.
91		
92		Should the calculations performed by the OU indicate the need for an oxygen monitor,
93		the Cryogen Safety Program Manager shall verify the calculations to ensure a possible
94		oxygen-deficiency/oxygen-enrichment hazard, unless the Cryogen Safety Program
95		Manager performed the first set of calculations.
96		
97	c.	Hazard Control
98		
99		(1) Appropriate control measures shall be selected, documented, and implemented.
100		
101		(2) Cryogen handling is not permitted in laboratories without adequate ventilation, or, if
102		ventilation is inadequate or non-existent, without additional applied controls that reduce
103		the risk of exposure of personnel to an ODH to an acceptable level.
104		
105		(3) Hazard signage that is in accordance with NIST S 7101.22: Hazard Signage shall be
106		posted at every entrance to every space that may have an ODH hazard. Example signs

<sup>&</sup>lt;sup>2</sup> There are several acceptable methods of determining the risk of oxygen-deficiency hazards (ODH) available through the Cryogen Safety Program webpage on the NIST safety website. Appendix B of this suborder lists physical characteristics of the most common cryogens, including expansion ratios, which are critical in calculating oxygen-deficiency hazards. Where characteristics are affected by atmospheric pressure, different values are listed for Boulder, CO, and Gaithersburg, MD.

107	are presented in Appendix C of this suborder. The hazard review shall identify the level
108	of hazard, so that the appropriate signal word can be selected for the sign(s). See Section
109	7: Definitions of this suborder for a description of the various signal words. In most
110	cases, the signal word will either be "DANGER" or "WARNING".
111	
112	(4) When a laboratory cannot reduce the risk of exposure of personnel to an ODH to an
113	acceptable level (normally $\geq$ 19.5% oxygen), the hazard review shall ensure that an
114	oxygen monitor is used. A fixed oxygen monitor shall have an audible alarm, warning
115	light, and a digital readout. Personal monitors may also be used or required depending
116	on the risk.
117	
118	(a) Oxygen monitors shall be installed, used, maintained, and calibrated according to
119	manufacturers' recommendations.
120	
121	(b) Calibration and maintenance records shall be kept with or near the monitor.
122	
123	(c) The hazard review should consider the need to tie the alarm to a central fire alarm
124	system. This may be appropriate in cases where the potential ODH may affect spaces
125	beyond a single laboratory or single room.
126	
127	i. The NIST Authority Having Jurisdiction (AHJ) shall be notified if there is a
128	request to tie the oxygen monitor into the NIST fire alarm system such that the
129	NIST AHJ can approve or disapprove the tie in. If approved, the NIST AHJ
130	shall witness its installation.
131	
132	(5) Cryogen containers that are appropriate for the experiment design, facility, and research
133	activity shall be selected during the hazard review.
134	
135	(a) Glass dewars and cryostats can be used only after they have been specifically
136	addressed in the applicable hazard review.
137	
138	(b) Appropriate styrofoam containers are permitted for the temporary storage of small
139	amounts of LN2 if allowed by the hazard review.
140	-
141	(c) Regular thermos bottles are not permitted for storing liquid cryogens even for short
142	periods of time.
143	
144	(d) Non-pressurized storage dewars shall not be pressurized or modified to be pressurized
145	as these containers are not designed to withstand pressure.
146	

147	(e) Hazard reviews shall be conducted before any dewar is modified and subsequently
148	used. All potentially impacted personnel, including storeroom personnel who fill the
149	dewar, shall be included in the hazard review process and/or informed of its results.
150	
151	(f) Changes to dewars shall be accomplished by the addition of plumbing or hardware
152	where practical and technically appropriate, rather than the removal of existing
153	hardware and substituting new.
154	
155	(g) Adequate pressure-relief devices must be provided throughout the cryogen system to
156	prevent high-pressure gas build-up as the liquid evaporates. For example, a cryostat
157	should have redundant fill tubes or, if not, a burst disk on the vacuum space.
158	Basically, there should always be at least two relief paths for a liquid-containing
159	vessel. This issue needs to be dealt with on a case-by-case basis as part of the hazard
160	review.
161	
162	(h) Cryogenic systems that are designed, fabricated, or modified in-house shall be
163	designed to withstand pressures of at least 150% of the maximum pressure relief on
164	the system.
165	
166	(i) Calculations of the proper relief valve size and pressure drop shall be included in the
167	hazard review for any cryogen system that is to be designed, fabricated, or modified
168	in-house.
169	
170	(j) If feasible, existing equipment, systems, and operations shall be brought into
171	compliance with current standards. The safety aspects related to any exceptions to
172	current standards shall be reviewed in detail and documented, and further operation
173	shall be contingent on OU Director's approval.
174	
175	(k) Maintenance and inspection requirements for dewars, cryostats, and cryogenic
176	systems shall be developed during the hazard review process and included in the
177	Standard Operating Procedures (SOPs). At a minimum, an initial inspection of the
178	equipment by a trained cryogen user should be conducted before equipment is put
179	into operation.
180	
181	(1) A plan for testing pressure relief devices on cryogenic systems, in accordance with
182	the manufacturer's or installer's recommendations, shall be included in the hazard
183	review for the system.

### 184 (6) Transport

±0 :	(c) Humper
185	
186	(a) To transport a dewar between floors, use an elevator. Small amounts of cryogen in
187	non-pressurized containers may be carried on stairs with extreme caution and shall be
188	assessed in the OU on a case-by-case basis. Due to the risk of an Oxygen Deficiency
189	Hazard, no one may accompany a dewar in an elevator. Depending on the elevator
190	this may require two people (one at the sending floor and one at the receiving floor),
191	and signage prohibiting anyone from riding the elevator with the dewar. An example
192	sign is included in Appendix C of this suborder. If an elevator allows manual
193	operation using a key, transport may be accomplished without a person at the
194	receiving floor as the elevator will remain in the manual mode (preventing use by
195	other people) until the operator with the key arrives to remove the dewar and switch it
196	out of manual mode. Signage prohibiting anyone from entering the elevator is
197	recommended in the manual mode.
198	
199	(b) Transporting cryogens in vehicles shall only be done by personnel who work in the
200	storeroom, shipping and receiving, a laboratory, or by a contract supplier, and the
201	personnel shall be specifically trained in the proper transport of cryogens. All
202	transports of cryogens must occur in open vehicles, such as pickups or flatbed trucks,
203	and the dewars being transported must be secured. Wheel brakes, if present on the
204	dewar, must be locked.
205	
206	(7) Bulk Cryogen Storage Tanks (BCST)
207	
208	(a) OSHE shall maintain an inventory of all bulk cryogen storage tanks (BCSTs) located
209	on NIST sites for which NIST has jurisdiction, custody, and control.
210	
211	i. This inventory shall be reviewed annually by the Program Manager for
212	Cryogen Safety.
213	
214	(b) The OU responsible for each BCST shall assign an individual to act as the OU Point
215	of Contact (PoC) for the BCST.
216	
217	i. The OU PoC shall facilitate communications between the NIST Contracting
218	Officer Representative (COR), the cryogen supply contractor, the OU, and all
219	cryogen users served by the BCST.
220	
221	(c) All new BCSTs shall be designed and constructed in accordance with all applicable
222	standards and state-of-the-art industry practices.
223	

224	i.	The Fire & Facilities Safety Group, OSHE, shall review all technical plans for
225		the proposed installation of a BCST.
226		
227	ii.	Prior to BCST installation, the contractor shall provide a job-specific safety
228		and health plan for the installation. This plan shall be approved by OFPM and
229		the OSHE prior to beginning the execution of the project.
230		
231	(d) Physic	al security for BCSTs
232		
233	i.	Each BCST shall be provided with physical security to protect the tank from
234		vehicular traffic and other sources of physical impact or damage, to include
235		but not be limited to the use of:
236		
237		(i) Bollards designed for this purpose;
238		(ii) Curbs;
239		(iii) Jersey barriers; and/or
240		(iv) Other traffic control devices.
241		
242	ii.	For BCSTs located on an unsecured site, the physical security shall also
243		prevent access to the tank and its associated systems by unauthorized
244		personnel through means such as:
245		
246		(i) Fences;
247		(ii) Locked gates; and
248		(iii) Other equivalent features.
249		
250	(e) Signag	ge for BCST
251		
252	i.	Each BCST shall have a Point-of-Contact sign indicating the OU point of
253		contact (PoC) for the tank, including, but not limited to:
254		
255		(i) NIST staff member name(s) and on-campus telephone number(s);
256		(ii) OU, division, group name;
257		(iii) After hours contact(s) name and contact telephone number(s); and
258		(iv) NIST Emergency telephone number corresponding to the campus.
259		
260	ii.	Each BCST shall have a hazard sign (please see Appendix C):
261		
262		(i) Compliant with NIST S 7101.20: <i>Hazard Signage</i> ;

263		(ii) In accordance with Compressed Gas Association standards CGA C-7;
264		and
265		(iii) Using the signal word "Warning" with an orange background.
266		
267	111.	Each BCST shall have an NFPA "diamond" hazard identification system
268		diagram.
269		
270		(i) In accordance with Compressed Gas Association standards CGA P-19,
271		liquid nitrogen, liquid argon, and liquid carbon dioxide shall have hazard
272		ratings of 3-0-0-SA.
273		
274	1V.	Each BCST on the Gaithersburg campus shall have an emergency "Notice"
275		sign with the phone number for the Gaithersburg Fire Protection Group
276		(please see Appendix C).
277		
278	v.	All signs shall be:
279		
280		(i) Large enough to be read at a safe distance from the BCST;
281		(ii) Weatherproof; and
282		(iii) Secured to the supporting surface so that they cannot be removed or
283		disturbed by the elements or other physical forces.
284		<b>T T T</b>
285	(f) Routin	e In-service Inspections
286	;	The OLIDEC shall mentaging a viewel improve in a facely DCCT at least monthly
287	i.	The OU PoC shall perform a visual inspection of each BCST at least monthly.
288		The inspection form found in Appendix D, or the equivalent, may be used to
289		document this effort.
290		The inspection shall include a visual inspection of the tank's:
291 292	11.	The hispection shall include a visual hispection of the tank s.
292		(i) Exterior surfaces;
295		<ul><li>(i) Exterior surfaces,</li><li>(ii) Physical security measures; and</li></ul>
294		
295		(iii) Signage.
290		Evidence of the following shall be documented and reported to the OU's
	111.	•
298		Safety Program Coordinator or appropriate Group Leader and the COR for the bulk cryogen delivery contract:
299		buik cryogen denvery contract.
200		
300		
300 301 302		<ul><li>(i) Leaks;</li><li>(ii) Shell distortions;</li></ul>

303	(iii)	Signs of settlement, i.e, any visible sign that the tank has shifted to a
304		lower position than in the past;
305	(iv)	Corrosion;
306	(v)	Poor condition of the foundation, paint coatings, insulation systems, and
307		appurtenances; and
308	(vi)	Other potential damage.
309		
310	iv. All co	onditions requiring corrective actions shall be reported to the inspector's
311	Super	rvisor and shall be addressed by the OU responsible for the tank. The
312	bulk	cryogen contractor shall be notified of the required corrective action(s) in
313	cases	where they are responsible for maintenance of the tank.
314		
315	v. Each	inspection shall be recorded and retained for at least five years by the
316	OU P	PoC.
317		
318	(g) Contractor-P	rovided Services
319	The contractor hired to provide bulk cryogens shall provide the following safety-	
320	related service	ces as part of their contract.
321		
322		contractor shall provide a job-specific safety and health plan that has been
323	appro	oved by the COR and OSHE prior to beginning the execution of the
324	contr	act.
325		
326	ii. Annu	al Inspections
327		
328	(i)	The contractor shall conduct an annual inspection of all tanks covered by
329		the contract, NIST-owned and contractor-owned.
330	(ii)	The contractor shall inspect the tanks using American Petroleum
331		Institute (API) Standard 653, Tank Inspection, Repair, Alteration, and
332		Reconstruction.
333		Each inspection record shall be retained for at least five years by the OU
334		PoC.
335		
336	iii. The c	contractor shall replace all pressure relief safeties at least once every five
337	years	
338		
339		tions and repairs of existing tanks shall be designed and constructed in
340	accordance v	vith all applicable standards and state-of-the-art industry practices.
341		

342	i. Prior to tank modification or repair, the contractor shall provide a job-specific
343	safety and health plan for the work to be performed. This plan shall be
344	approved by OFPM and the OSHE prior to beginning the execution of the
345	project.
346	
347	ii. Each modification or repair shall be documented and retained for the life of
348	the tank by the OU PoC.
349	
350	(8) The hazard review or associated SOPs shall describe the required controls to minimize
351	the risks, in accordance with the requirements of NIST S 7101.60: Chemical
352	Management.
353	
354	(a) Safe work practices to minimize the risk of cryogen contact, based on how the
355	cryogen is being used, shall be listed in SOPs. An OU or Division may choose to
356	adopt a set list of safe work practices, such as the cryogen tool titled Short List of
357	Proper Cryogen Handling Practices, in order to avoid repetition in multiple hazard
358	reviews and/or SOPs.
359	
360	(9) Personal protection equipment (PPE) assessments for the use of cryogens shall be
361	completed as part of the hazard review and in accordance with the NIST S 7101.21:
362	Personal Protective Equipment. Some well-defined and controlled tasks may require less
363	PPE, and some operations may need to balance the need for dexterity with PPE
364	requirements. To accommodate these needs, the PPE requirements may be reduced when
365	the reason is documented as part of an approved SOP and hazard review.
366	
367	(a) When pouring cryogens from hand-held dewars or transferring liquid cryogens from
368	low-pressure pressurized storage dewars, the following shall be required:
369	
370	i. Eye protection that provides at least as much protection as safety glasses with
371	side shields;
372	
373	ii. Closed toe shoes;
374	
375	iii. Gloves whenever there is risk of exposure to liquid cryogen, cold gas, or cold
376	surfaces, except when the loss of dexterity would present a greater risk.
377	Either approved cryogenic gloves or oil-free leather gloves must be used, and
378	they should be loose enough to allow for rapid removal;
379	
380	iv. Protective clothing when there is risk of exposure to the liquid cryogen, such
381	as when transferring from a storage dewar into a smaller cryostat. Either a

382 383	cryogenic apron or a lab coat with no pockets (to prevent trapping the liquid) should be worn. Clothing should be reviewed for its potential to trap the
384	cryogen before transfer is made; and
385	Dusto stive slathing when them is a night of supersum to cald and during superson
386	v. Protective clothing when there is a risk of exposure to cold gas during cryogen
387	transfer and when wearing the protective clothing would not present a greater
388	hazard. Simple coverage is often sufficient.
389	
390	(b) When transferring cryogens from high-pressure pressurized storage dewars, the PPE
391	required must be specified in the hazard review for each specific experiment.
392	
393	(10) Avoid ingestion or inhalation of cryogenic liquid or gas. Under no circumstances
394	should liquid cryogen be put in the mouth as a demonstration, even in small quantities.
395	
396	(11) Chemical Inventory and Hazard Communication
397	
398	(a) Cryogen containers shall be inventoried in accordance with the requirements of NIST
399	S 7101.59: Chemical Hazard Communication:
400	
401	i. Each large (e.g., $100 - 240$ liter) pressurized cryogen storage container must
402	be entered into NIST's hazardous chemical inventory database; and
403	
404	ii. Chemical labeling shall be in accordance with the requirements of NIST S
405	7101.59, and specifically, must be placed on the container without obscuring
406	any other label information.
407	
408	(b) Hazards associated with cryogens shall be communicated in accordance with the
409	requirements of the NIST S 7101.59: Chemical Hazard Communication.
410	
411	i. Door signage shall comply with the requirements of NIST S 7101.22: <i>Hazard</i>
412	Signage (Appendix C contains sample hazard signage for ODH); and
413	
414	ii. The hazardous chemical inventory that lists chemicals by their product
415	identifiers that appear on the associated container labels and Safety Data
416	Sheets (SDSs) for each work area shall be updated as necessary.
417	
418	(12) Training
419	
420	(a) Training developed by the OSHE Cryogen Safety Program Manager and the OUs
421	shall be in accordance with the requirements of the NIST S 7101.23: Safety Education

422	and Training and made available for use by employees. The training should include
423	topics such as the following, as appropriate:
424	
425	i. Properties of cryogens in their liquid and gas states;
426	
427	ii. Safe operation of equipment being used with cryogens ( <i>i.e.</i> , location and
428	function of valves, pressure reading devices, safety devices, inspections, etc.);
429	
430	iii. Equipment hazards/failure modes;
431	
432	iv. Oxygen deficiency risk assessments where cryogens are being used;
433	
434	v. Materials compatible with cryogens (if relevant to the task);
435	
436	vi. Location and use of personal protective equipment (PPE);
437	
438	vii. Emergency response; and
439	
440	viii. Situations that cause cryo-pumping and formation of an ice blockage; ice
441	blockage identification; and ice blockage removal techniques or resources.
442	
443	(b) Training shall be provided by the OU to all cryogen users and transporters during their
444	initial assignment and it shall include hands-on training.
445	. Definisher toping shall be growided by the OU when it is an event the
446	i. Refresher training shall be provided by the OU when it is apparent the
447	cryogen user or transport would benefit from such training.
448 449	(13) Emergency Procedures
449 450	(15) Emergency Procedures
450 451	(a) The hazard review shall include emergency procedures for the laboratories.
452	(a) The nazard review shall mende emergency procedures for the faboratories.
453	(b) Situations warranting consideration as appropriate include:
454	(b) Situations warranning consideration as appropriate merade.
455	i. Response to alarms;
456	
457	ii. Asphyxiation;
458	
459	iii. Frostbite;
460	
461	iv. Ice plug;

462			Tinned container
462 463		V.	Tipped container;
463 464		vi.	Damaged container;
404 465		v1.	Damaged container,
465		vii.	Spill;
400 467		VII.	Spin,
468		viii.	Over-pressurization and/or explosion;
469		VIII.	over-pressurization and/or explosion,
470		ix.	Implosion; and
471			Inprosion, with
472		х.	Embrittlement of materials.
473			
474	d.	Recordkeepin	ng
475		1	5
476		(1) Training	shall be provided, documented, and recorded in accordance with the
477		requireme	ents of the NIST S 7101.23: Safety Education and Training.
478		-	
479		(2) Oxygen r	nonitor calibration and maintenance records shall be kept:
480			
481		(a) For a	minimum of two years; and
482			
483		(b) In acc	cordance with OU/Division policies and procedures.
484			
485			
486	7.	DEFINITIO	ONS
487	a.		n Storage Tank (BCST) – A liquid cryogen container, normally with a capacity
488		0	300 gallons (1,136 L) designed primarily for stationary installations not intended
489		-	inloading, or attachment to a transport vehicle as part of its normal operation in
490		the process o	f use.
491		-	
492	b.		liquid with a normal boiling point below -150 degrees C; applies to either the
493		cryogenic liq	uid or its gas at or near its boiling point.
494		<b>a</b>	
495	c.	-	cryogenic vessel configured for low-temperature experiments (as opposed to a
496		dewar which	is for storing cryogens).
497	1		
498	đ.	<u>Dewar</u> – Vac	nuum-jacketed vessel designed to store cryogens. May be of two types:
499 500		(1) Nor	aunized Stonge Dowen Non measurized viewant is listed was a with a lister
500 501		• / •	<u>surized Storage Dewar</u> – Non-pressurized, vacuum-jacketed vessel with a loose- st cap over the outlet of the neck tubes, which reduces the chance of
501		nung du	st cap over the outlet of the neek tubes, which reduces the chance of

502		atmospheric moisture plugging the neck and allows gas produced from the vaporizing
503		liquid to escape. Depending on the size, liquid is removed by pouring or using a transfer
504		tube. Tubing must be vented to maintain atmospheric pressure and prevent pressurization.
505		
506		(2) <u>Pressurized Storage Dewar</u> – Double-walled vacuum vessel with multilayer insulation in
507		the annular space and equipped with safety-relief valves and rupture discs to protect the
508		vessels from pressure build-up. These containers are categorized as either low-pressure
509		(which can operate at pressures up to about 25 psig) or high-pressure (which can operate
510		at pressures up to 350 psig) liquid containers, with varying capacities. Product may be
511		withdrawn as a gas by passing liquid through the internal vaporizer or as a liquid under
512		its own vapor pressure or an external pressure source.
513		
514	e.	Emergency – A highly dangerous condition that needs to be addressed immediately, which
515		may be caused by an unplanned or unanticipated occurrence such as equipment failure, a
516		container rupture, or an uncontrolled release of a hazardous chemical into the workplace.
517		
518	f.	Engineering Controls – Include designing or modifying laboratories, equipment, ventilation
519		systems, and processes to reduce or eliminate the exposure to hazardous sources or
520		conditions. Engineering controls are used to remove a hazard or place a barrier between the
521		worker and the hazard.
522		
523	g.	OU Responsible – The OU with the primary user(s) of the bulk cryogen storage tank.
524	C	
525	h.	<u>Oxygen Deficiency</u> $- < 19.5\%$ oxygen in air, as defined by OSHA.
526		
527	i.	<u>Oxygen Enrichment</u> $- > 23.0\%$ oxygen in air, as defined by OSHA.
528		
529	j.	Signal Word – A word that designates a degree or level of hazard seriousness.
530		
531		(1) "Danger" – Indicates an imminently hazardous situation that, if not avoided, will result in
532		death or serious injury.
533		
534		(2) "Warning" – Indicates a hazardous situation that, if not avoided, <i>could</i> result in death or
535		serious injury.
536		
537		(3) "Caution" – Indicates a potentially hazardous situation that, if not avoided, <i>may</i> result in
538		minor or moderate injury.
539		
540		(4) "Notice" – The preferred word to address situations not related to personal injury.
541		

542	8.	ACRONYMS
543	a.	ACGIH – American Conference of Governmental Industrial Hygienists
544		
545	b.	<u>ANSI</u> – American National Standards Institute
546		
547	c.	<u>ASME</u> – American Society of Mechanical Engineers
548 549	d	ASTM – American Society of Testing and Materials
550	u.	<u>ASTM</u> – American Society of Testing and Materials
551	e.	<u>CGA</u> – Compressed Gas Association
552		
553	f.	<u>COR</u> – Contracting Officer Representative
554		
555	g.	<u>IDLH</u> – Immediately Dangerous to Life and Health
556		
557	h.	<u>NFPA</u> – National Fire Protection Association
558	:	NIST National Institute of Standards and Tashnalagy
559 560	i.	<u>NIST</u> – National Institute of Standards and Technology
561	j.	<u>ODH</u> – Oxygen Deficiency Hazard
562	J.	
563	k.	OSHA – Occupational Safety and Health Administration at the U.S. Department of Labor or
564		state level
565		
566	1.	<u>PPE</u> – Personal Protective Equipment
567		
568	m.	<u>SOP</u> – Standard Operating Procedure
569 570		
571	9.	RESPONSIBILITIES
572		The OUs are responsible for ensuring that the requirements in Section 6 are met.
573		
574	a.	CORs shall be responsible for including the appropriate language in contracts regarding
575		contractor-provided services.
576		
577		
578	10.	AUTHORITIES
579		There are no authorities specific to this suborder alone.
580 581		
581		

#### 582 **11. DIRECTIVE OWNER**

- 583 Chief Safety Officer
- 584 585

#### 586 **12. APPENDICES**

- 587 a. Appendix A. Revision History
- 588
- 589 b. Appendix B. Cryogen Properties
- 590

592

- 591 c. Appendix C. Hazard Signage
- 593 d. Appendic D. Example of BCST Monthly Visual Inspection Form
- 594 595

596 597

### Appendix A. Revision History

Version	Approval	Effective	Brief Description of Change; Rationale
No.	Date	Date	
1	04/30/13	04/01/14	None – Initial document
2	06/06/19	06/30/23	<ul> <li>Requirement added for cryogenic systems that are designed, fabricated, or modified in-house to be designed to withstand pressures of at least 150% of maximum pressure relief on system</li> <li>Requirement added to include calculations of the proper relief valve size and pressure drop in the hazard review for any cryogen system that is to be designed, fabricated, or modified in-house</li> <li>Requirement added to include plan as part of hazard review for testing pressure relief devices on cryogenic systems, in accordance with the manufacturer's or installer's recommendations</li> <li>Requirement added related to chemical inventorying of cryogens.</li> <li>Added appendix for revision history</li> <li>Minor edits updating the document</li> <li>NOTE: Effective date was originally TBD due to COVID-19 pandemic. Updated on 4/17/23.</li> </ul>
3	6/22/23		<ul> <li>Added Section 3.b to address addition of BCST requirements.</li> <li>Modification to Section 6.b(2) to clearly indicate requirements for oxygen-deficiency/oxygen-enrichment hazard assessments</li> <li>Modification to Section 6.b(4)(c) to clearly indicate requirements for tying an O2 monitor into the NIST central fire alarm system.</li> <li>Added Section 6.b(7) to clearly indicate requirements for BCSTs.</li> <li>Added definitions for "BCST" and "OU Responsible" in Section 7.</li> <li>Added COR responsibility in Section 9.</li> <li>Added two signs to Appendix C.</li> <li>Added Appendix D.</li> </ul>

#### **Appendix B. Cryogen Properties**

Table 1 reflects a partial list of properties for the cryogens included in this suborder, namely,

helium, nitrogen, neon, and argon. In addition, since oxygen has the potential to condense on

surfaces cooled by cryogens with normal boiling points lower than that of oxygen, thereby

604 posing a risk of explosion or fire, its properties are included here for reference.

605

599

600

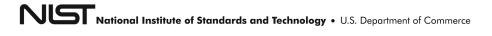
606

607

#### Table 1: Properties of common cryogens

		10010 1	. Trope		, enniner	1 01 9 0 9 0	110				
		Hel	ium	Ne	on	Nitr	ogen	Arg	gon	Oxy	vgen
Boiling	@Sea level,										
Point	101.325 kPa	4	.2	27	'.1	77	7.3	87	7.3	90	0.2
(K)	(1atm)										
Liquid	@Sea level,										
Density	101.325 kPa	12	25	12	07	80	06	13	95	11	41
(g/L)	(1atm)										
	Location	273K	293K	273K	293K	273K	293K	273K	293K	273K	293K
Gas	Boulder	0.15	0.14	0.77	0.72	1.07	1.00	1.53	1.43	1.23	1.14
Density (g/L)	Gaithersburg	0.18	0.17	0.90	0.84	1.25	1.17	1.78	1.66	1.43	1.33
Gas/liquid											
Expansion	Boulder	813	873	1561	1676	751	806	911	978	930	998
Ratio											
(from											
liquid to	Gaithersburg	698	750	1341	1439	644	692	782	839	798	857
gas, local	Gannersburg	020	750	1341	1437	044	092	102	039	190	057
atm)											

608 609



610 611

617

### Appendix C. Hazard Signage

### 612 (1) Oxygen deficiency hazard

	ARNING
	DEFICIENCY ZARD
K-Sun Corporation	© MaxiSoft Inc
(2) Oxygen deficiency ha	azard – Do not enter if alarm is sound
	azard – Do not enter if alarm is sound
AD/	
AD/ OXYGEN DEI IF ALARM IS SO	ANGER

#### 618 (3) Do Not Enter Elevator

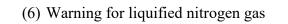


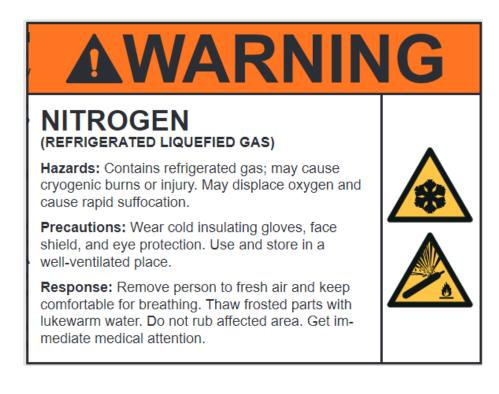
(Uncontrolled Copy in Print)



625 (5) Cold Warning Symbol







- NIST S 7101.52 Ver. 3



NOTICE

**IN CASE OF** 

EMERGENCY

CALL (301) 975-2222

- 635 (7) Notice signs for BCSTs on the NIST-Gaithersburg campus
- 636

637 638

NIST S 7101.52 Ver. 3



639 640

#### Appendix D: Example of BCST Monthly Visual Inspection Form

MONT	RYOGEN STORAG HLY VISUAL INSPI arvice visual inspection of tank	ECTION FORM
ank Location:	Contents:	
nspector:	Date:	
Signage present:	Observations:	Corrective actions required:
Occupant sign	Yes / No	
Hazard sign	Yes / No	
NFPA diamond	Yes / No	
Gaithersburg phone #	Yes / No	
Excessive ice buildup	Yes / No	
Trash accumulation, etc.	Yes / No	
Unusual visible/audible release	Yes / No	
Tank pressure		
Evidence of:		
Leaks	Yes / No	
Shell distortion	Yes / No	
Signs of settlement	Yes / No	
Corrosion	Yes / No	
Condition of:		
Foundation	Good / Poor / Changed	
Paint coating	Good / Poor / Changed	
Insulation systems	Good / Poor / Changed	
Appurtenances	Good / Poor / Changed	
Physical Security	Good / Poor / Changed	

The OU must retain this inspection record for at least five years.